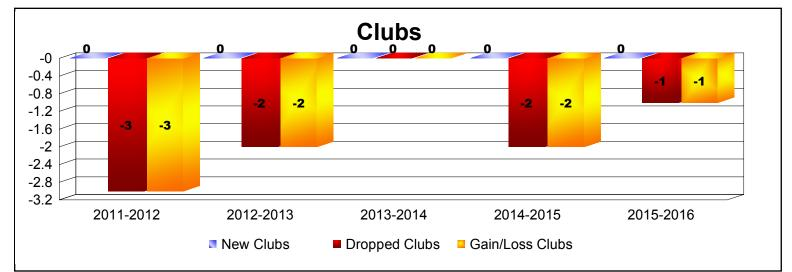
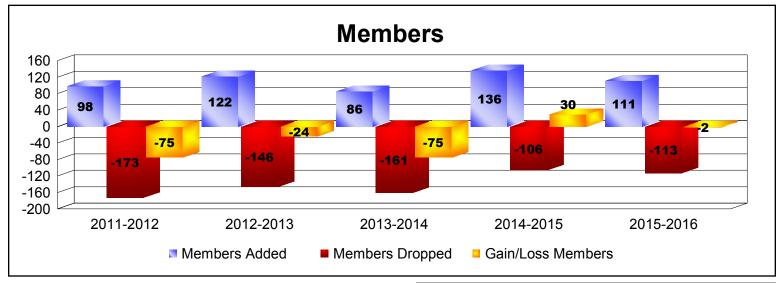
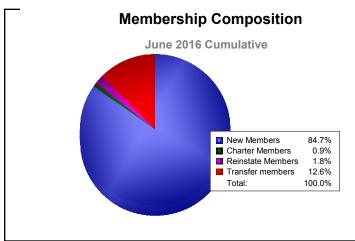
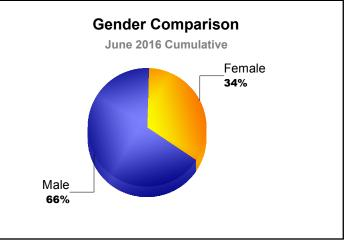
District 410 A REP OF SOUTH AFRICA

Year	New Clubs	Dropped Clubs	Gain/ Loss Clubs	New Members	Charter Members	Reinstate Members	Transfer Members	Total Member Added	Total Members Dropped	Gain/ Loss Members
2011-2012	0	-3	-3	78	0	15	5	98	-173	-75
2012-2013	0	-2	-2	110	0	5	7	122	-146	-24
2013-2014	0	0	0	62	0	11	13	86	-161	-75
2014-2015	0	-2	-2	96	1	14	25	136	-106	30
2015-2016	0	-1	-1	94	1	2	14	111	-113	-2
Average	0	-2	-2	88	0	9	13	111	-140	-29



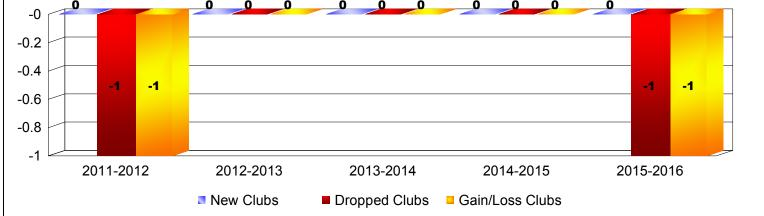


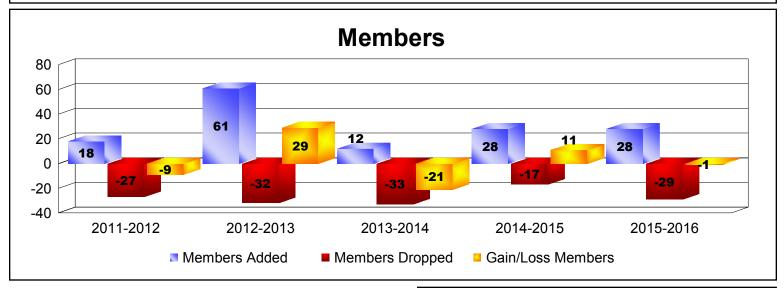


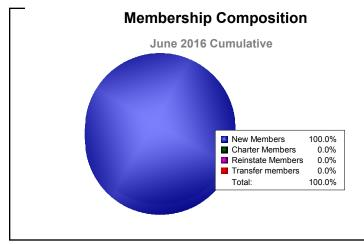


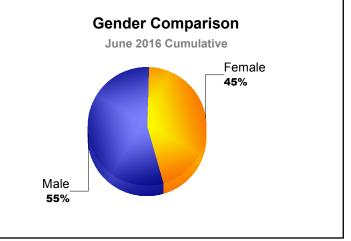
District 410 A NAMIBIA

Year	New Clubs	Dropped Clubs	Gain/ Loss Clubs	New Members	Charter Members	Reinstate Members	Transfer Members	Total Member Added	Total Members Dropped	Gain/ Loss Members	
2011-2012	0	-1	-1	18	0	0	0	18	-27	-9	
2012-2013	0	0	0	58	0	1	2	61	-32	29	
2013-2014	0	0	0	11	0	1	0	12	-33	-21	
2014-2015	0	0	0	27	0	0	1	28	-17	11	
2015-2016	0	-1	-1	28	0	0	0	28	-29	-1	
Average	0	0	0	28	0	0	1	29	-28	2	









MBR0065